United States

\$2.00

\$1.00

\$0.00

\$1.73

.29

\$0.44

77

79

81

83

85

\$1.46

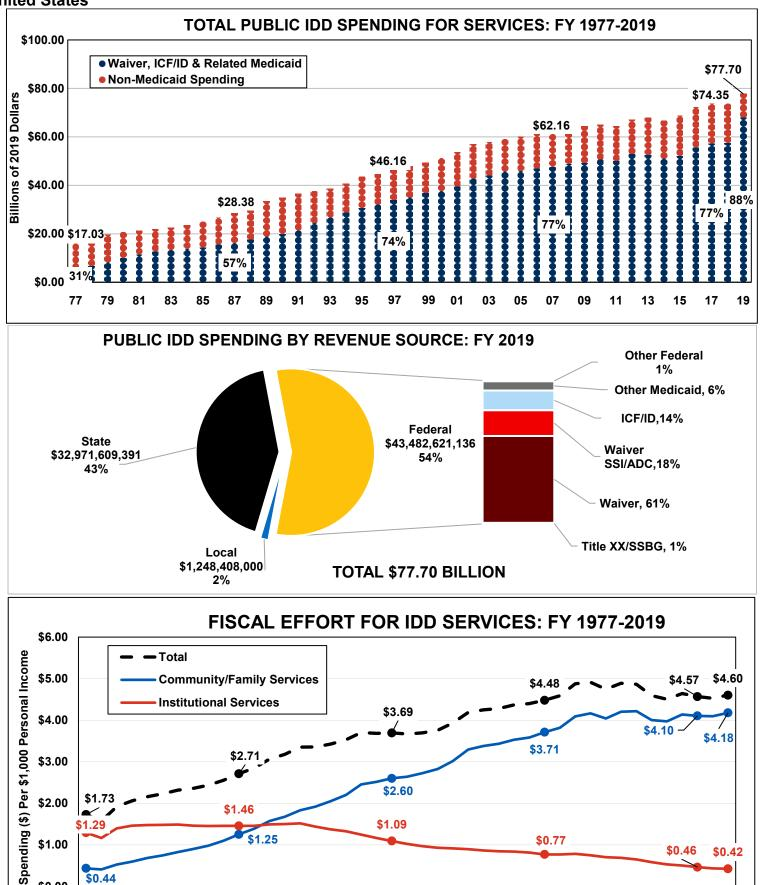
87

\$1.25

89

91

93



Source: Tanis, E.S., et al. (2022). The State of the States in Intellectual and Developmental Disabilities, Kansas University Center on Developmental Disabilities, The University of Kansas. http://www.StateoftheStates.org

95

\$1.09

97

99

Fiscal Year

01

03

05

\$0.77

07

09

11

13

\$0.46

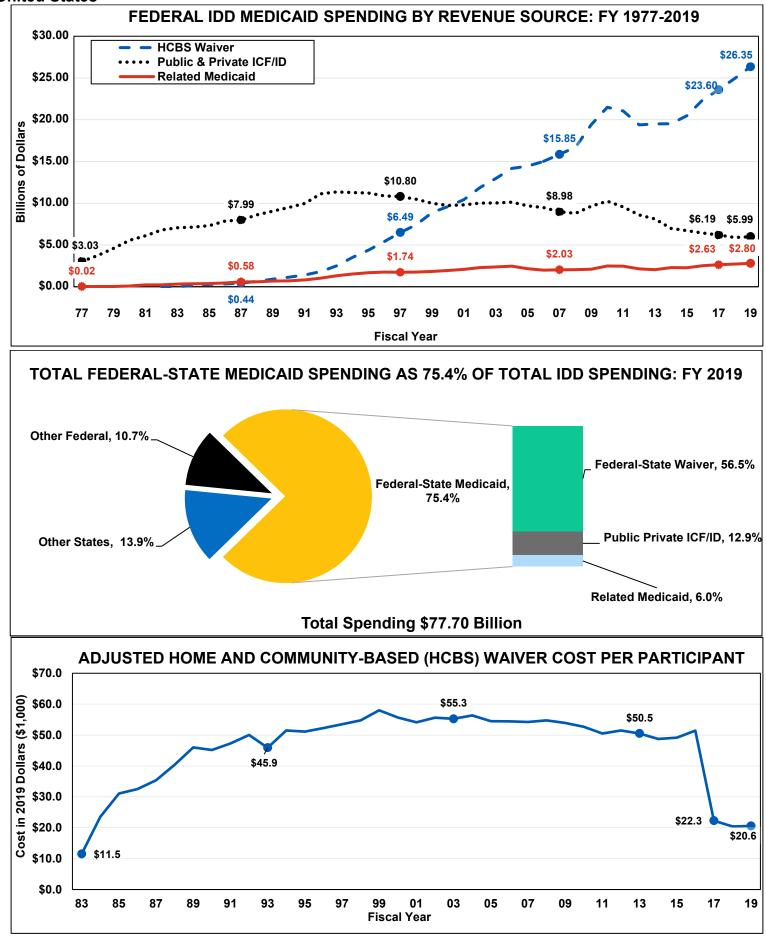
17

15

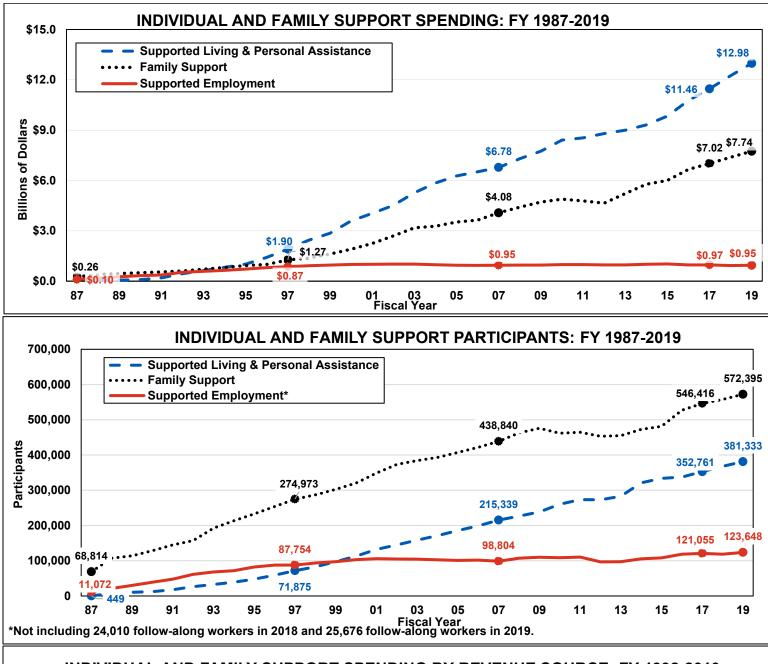
\$0.42

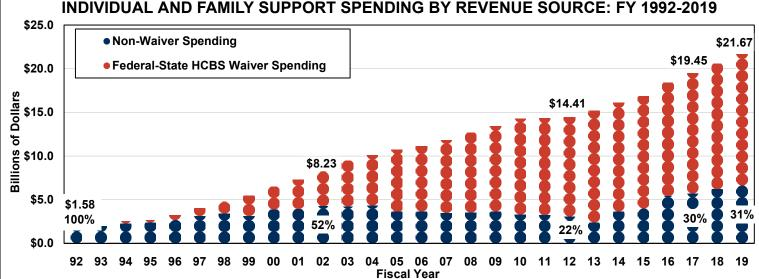
19





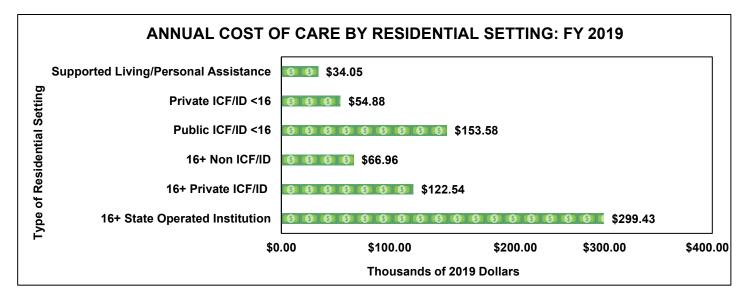


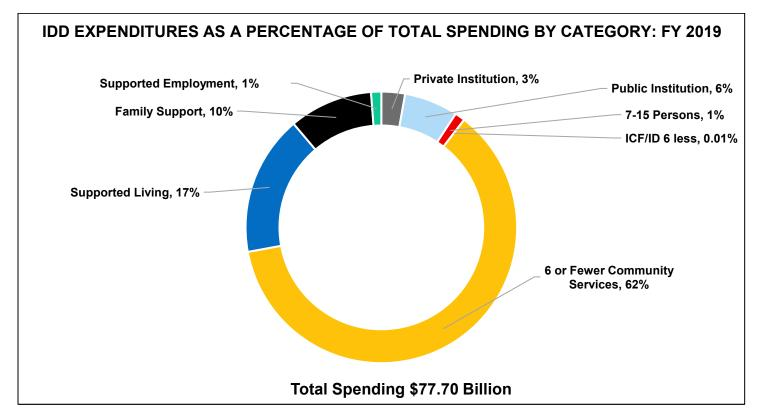


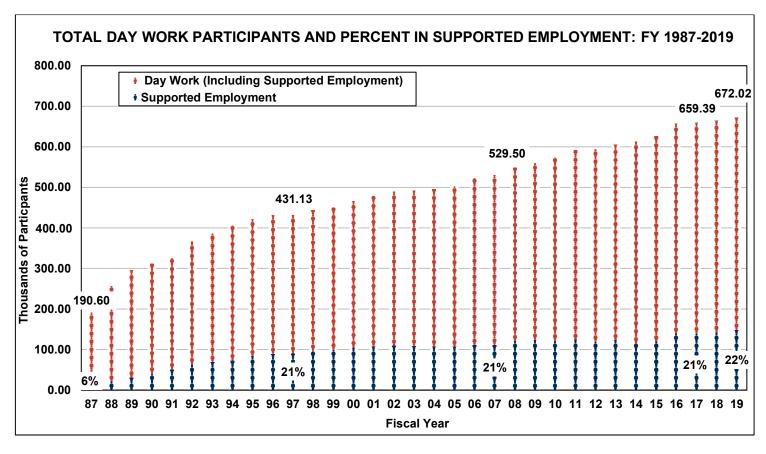


PERSONS WITH IDD BY SIZE OF SETTING: FY 2009-2019

| | 2009 | 2010 | 2011 | 2012 | 2013 | 2014 | 2015 | 2016 | 2017 | 2018 | 2019 |
|----------------------|---------|---------|---------|---------|---------|---------|------------------------|---------|---------|---------|---------|
| TOTAL | 571,117 | 593,192 | 608,010 | 621,961 | 622,721 | 660,866 | 669,796 | 683,600 | 698,541 | 715,770 | 728,565 |
| 16+ PERSONS | 91,059 | 86,632 | 83,836 | 83,804 | 76,649 | 74,409 | 75,085 | 72,997 | 68,387 | 64,837 | 62,773 |
| Nursing Facilities | 32,164 | 31,341 | 31,248 | 33,418 | 29,486 | 29,755 | 30,595 | 32,295 | 29,736 | 27,977 | 27,099 |
| State Institutions | 33,451 | 31,494 | 29,325 | 26,908 | 24,392 | 22,709 | 20,854 | 19,580 | 18,425 | 17,380 | 16,638 |
| Private ICF/ID | 18,812 | 18,266 | 17,770 | 18,456 | 18,027 | 17,585 | 19,622 | 18,004 | 17,439 | 16,376 | 16,030 |
| Other Residential | 6,631 | 5,531 | 5,494 | 5,022 | 4,744 | 4,360 | 4,015 | 3,118 | 2,788 | 3,104 | 3,006 |
| 7-15 PERSONS | 57,389 | 53,209 | 53,564 | 54,201 | 53,442 | 52,448 | 50,008 | 50,657 | 50,295 | 44,835 | 43,974 |
| Public ICF/ID | 1,435 | 1,407 | 1,392 | 1,363 | 1,337 | 1,308 | 1,265 | 1,354 | 1,308 | 1,291 | 1,241 |
| Private ICF/ID | 19,169 | 19,180 | 19,351 | 18,973 | 18,777 | 18,079 | 15,497 | 15,564 | 15,333 | 14,049 | 13,620 |
| Other Residential | 36,785 | 32,622 | 32,821 | 33,865 | 33,327 | 33,061 | 33,246 | 33,739 | 33,654 | 29,495 | 29,113 |
| <u><6 PERSONS</u> | 422,670 | 453,351 | 470,610 | 483,956 | 492,631 | 534,009 | 544,703 | 559,946 | 579,859 | 606,098 | 621,818 |
| Public ICF/ID | 350 | 221 | 194 | 211 | 238 | 252 | 266 | 342 | 334 | 296 | 284 |
| Private ICF/ID | 20,063 | 23,356 | 22,988 | 22,833 | 22,846 | 23,097 | 23,112 | 22,634 | 23,505 | 22,882 | 22,727 |
| Supported Living | 238,534 | 260,289 | 273,466 | 273,126 | 282,950 | 320,994 | 333, <mark>6</mark> 13 | 337,352 | 352,761 | 367,960 | 381,333 |
| Other Residential | 163,723 | 169,485 | 173,961 | 187,786 | 186,597 | 189,666 | 187,712 | 199,618 | 203,259 | 214,960 | 217,474 |







United States

